3 week cycle: Let's explore this topic futher...

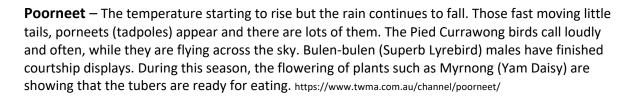
Topic – Space & Poorneet Season

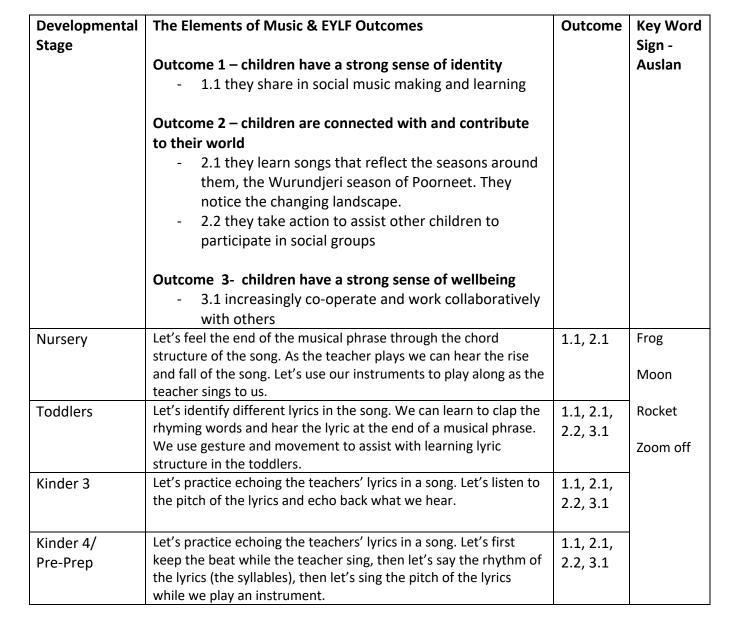
Wurundjeri season – Poorneet – Tadpole (Sep - Oct)

KEY LEARNING AREAS

Wurundjeri Season

There are seven seasons of the Kulin calendar.



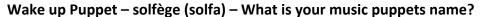




ROUTINE SONGS

Musical Minds Weekly Routine Songs

- Come on in it's time for music
- Let's make a circle
- Shake and Stop
- We always have an acknowledgement of country (not recorded)
- Shake and Stop
- At the end of class we sing the goodbye song in Auslan



Learn to sing at pitch; FEEL the music kinaesthetically, SEE the music visually and HEAR the music aurally.

HELLO SONG - These songs are short and warm up the body & mind

- Do as I'm doing follow, follow me
- What's your name?

CORE TOPIC SONG - Teach the lyrics in this song, through 'echo' or 'repeat after me'

• Game & Question/Answer - Tadpole

TOPIC SONG - Repeat these songs where you can. These songs highlight all the elements of music

- Pitch Zoom, Zoom, Zoom
- Counting 5 little speckled frogs
- Game I had a little frog her name was clover

ELEMENTS SONGS – Focus on one Element of Music

- Structure/Movement A Rig-a-jig-jig
- Rhythm- Space Chant

EXPRESSION – Children move and express themselves in their own way.

• Starman (Bowie) – Chorus and la singing (REST & 'LA' LYRICS)

LULLABY – Rest and Relax

• Galumph went the little green frog



ROUTINE SONGS

Routine, familiarity & retention

Welcome Song – Come On In It's Time For Music (Bethune)

Come on in it's time for music Come on in its music time We'll sing and dance and play along We'll sing and dance all day long



Warm up - Shake (action - sound) and Stop (Silence) (Bethune)


We're going to shake and shake and shake and stop Shake and shake and shake and stop Shake and shake and shake and stop Then we'll shake some more

Circle Song (we make music together)

Let's make a circle, circle, circle Let's make a circle it's music time.

Pitch (high & Low) Wake up Puppet (Bethune)

Wake up puppet how are you today So - mi - so - mi - do - do -re - do G - E - G - E - C - C - D - C1



HELLO/WELCOME SONGS

These songs are short and warm up the body & mind

Do as I'm doing follow, follow me

Do as I'm doing follow, follow me Do as I'm doing follow, follow me Follow, follow, follow, me Follow, follow, follow me



What's your name?

C F G7

Hidey hidey ho, hello to you
C G7 C

Hidey hidey ho, hello to you
C

What's your name (dd s)? Sarah (alt. lyrics, "Can you ring your bell")
F C

What's your name(ss d)? George (alt. lyrics, "Can. You ring your bell")

CORE TOPIC SONG

Teach the lyrics in this song, through 'echo' or 'repeat after me'

Tadpole by Tanya Bethune


- Download your xylophone reading music from the website.



Xylophone	G - E - G- E
Basic to	G-A-G-rest
Advanced	G – E – G G – E
7 tavanieca	G - E - C - rest
Solfa	s - m - s -m
	s - I - s - rest (shh or sa)
	s-m-ss-m
	s – m - d - rest (shh or sa)
Rhythm	Ta ta ta ta
	Ta ta ta rest
	Ta ta ti-ti ta
	Ta ta ta rest
	When hearing the rhythm notice the repeated 'ta' the end of phrase 2 and 4
Lyrics	Phrase 1 - Question
	C
	Tadpole, tadpole
	S m s m
	F G7
	Where are you?
	s I s rest
	Phrase 1 – Answer
	C
	I am over here
	s m ss m
	G7 C
	Where are you?
	S m d

TOPIC SONG Repeat these songs where you can. Highlight all the elements of music

Zoom Zoom Zoom C Zoom zoom zoom F C We're going to the moon. C Zoom zoom Zoom F C We'll be there very soon. F If you'd like to take a trip, Climb aboard my rocket ship. C Zoom zoom zoom F C We're going to the moon. 5,4,3,2,1



5 Little Speckled Frogs

Blast Off!

G
5 Little speckled frogs
C
Sat on a speckled log
G
D
tap - tap
Eating the most delicious bugs, yum, yum.
G
One went into the pool
C
Where it was nice and cool.
G
D
G
tap-tap
Then there were four green speckled frogs, hop hop

321...
Then there were no more green speckled frogs

TOPIC SONG

Repeat these songs where you can. Highlight all the elements of music

I had a frog her name was Clover

I had a frog,	
F	G7
Her name w	ras clover. (change to any 2-syllable name – kids names or imaginary)
С	C
Every time s	she looked at me
F	G7
She jumped	up and over
C, F, G7 (im	provise the hops)
Hop, hop, h	ippty hop! (ta – ta – ti-ti -ta)

ELEMENTS SONGS Focus on one Element of Music

Rig a Jig Jig (Musical Minds adaption)

C	F		G7			
As I was FLYING TO the moon, to the moon, to the moo						
С	F	<i>G7</i>	С			
A friend of mine I will see soon, hi ho, hi ho, hi ho.						
C	F	G	3 7			
Rig a jig jig and away we go, away we go!						
С	F G	67 C				
Rig a jig jig and away we	go, hi ho, h	i ho, hi	ho			

Optional extended versions

As I was WALKING ON the moon, to the moon, to the moon A friend of mine I will see soon, hi ho, hi ho, hi ho. Rig a jig jig and away we go, away we go, away we go! Rig a jig jig and away we go, hi ho, hi ho, hi ho

As I was JUMPING ON THE moon, to the moon, to the moon A friend of mine I will see soon, hi ho, hi ho, hi ho. Rig a jig jig and away we go, away we go, away we go! Rig a jig jig and away we go, hi ho, hi ho, hi ho



ELEMENTS SONGSFocus on one Element of Music

Space Chant

Climb aboard the spaceship, we're going to the moon.

Hurry and get ready were going to blast off soon. Put on your helmet and buckle up real tight.

So here comes the countdown so count with all your might.

10,9,8,7,6,5,4,3,2,1, Blast off!



EXPRESSION Children move and express themselves in their own way.

Starman - David Bowie

There's a starman waiting in the sky
He'd like to come and meet us
But he thinks he'd blow our minds.
There's a starman waiting it the sky
He told us no to blow is
'Cause he know it's all worthwhile
He told me
Let the children lose it
Let all the children boogie

LULLABY Rest and Relax

Galumph went the little green frog

D- A
"Galumph" went the little green frog one day
D- A
"Galumph" went the little green frog
D- A
"Galumph" went the little green frog one day
D- A- D
And they all went, "Galumph, galumph, galumph"



Major key

C

But...

F

We all know frogs go, "La-de-da-di-da"

C

"La-de-da-di-da, la-de-da-di-da"

F

We all know frogs go, "La-de-da-di-da"

F

D-

They don't go, "Galumph, galumph, galumph"

REPEAT Whole song

Coda:

F C D-

They don't go, "Galumph, galumph, galumph"

ROUTINE SONGS Routine, familiarity & retention

GOODBYE SONG – Key Word Sign (Auslan) by Tanya Bethune Key Words: Goodbye, Time, To go, We, Day.

Goodbye (sign), goodbye it's time (sign) to go (sign) Goodbye (sign), goodbye it's time (sign) to go (sign) We (sign) must say, you made our day (sign) Goodbye (sign), goodbye it's time (sign) to go (sign)

Share these links with your families and on your education portal.

All songs available at youtube@musicalmindsaustralia Share this link or the YouTube handle above:



https://www.youtube.com/channel/UCs9N3gxQiMi3iO0tGrN7tyw/videos?app=desktop

Sing at home: Educational Resources for families
Share this link for PDF materials & a selection of song videos:
https://musicalminds.com.au/elcsupportmaterials/

www.musicalminds.com.au

instagram.com/musical.minds_

facebook.com/MusicalMindsAus/





